SJ138600

MANUAL SCREWJACK OPENER





DESCRIPTION

- Manual Screwjack Opener to operate high level rooflights.
- Can be fitted to most window types Aluminium, Timber or UPVC.
- Individual or multiple SJ138600 Screwjack Openers can be crontrolled from a single T200, T210 or T300 operator.
- Supplied complete with fixing brackets.

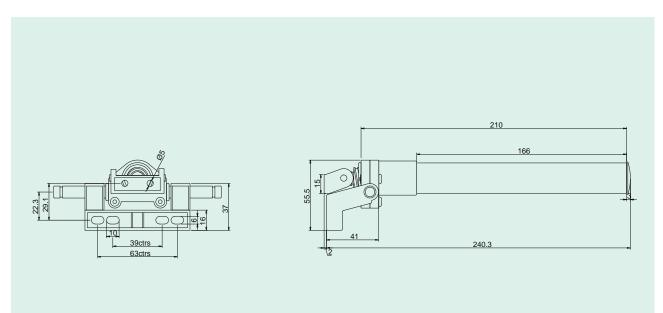
- OPENING STROKE
- 380mm
- COLOURS
- White (RAL 9010)
- WINDOW TYPES



TECHNICAL DATA

CODE	STROKE	COLOUR	MAX. WINDOW WIDTH	OPERATOR
SJ138600	380mm	WHITE (RAL 9010)	< 1m	T200/T210/T300

DIMENSIONS

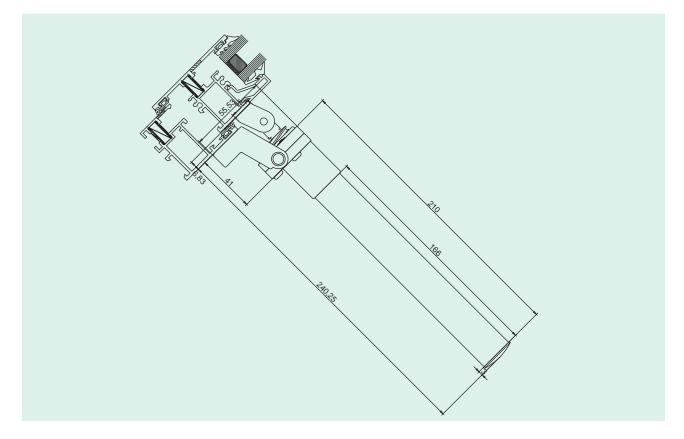




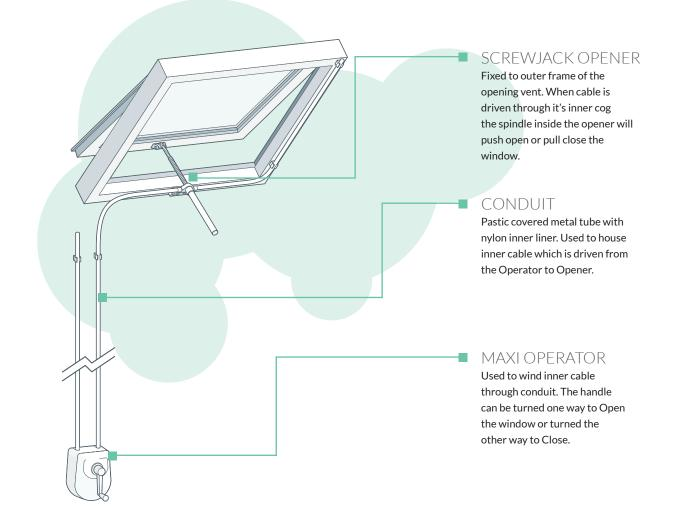
BRACKETS



■ PITCHED ROOFLIGHT



APPLICATION



EXAMPLES



