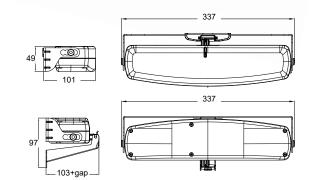




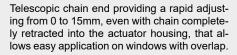


DESCRIPTION FOR TECHNICAL SPECIFICATIONS

Electric C30 actuator with double link articulated chain, enclosed in a special casing, with different mounting accessories for top and bottom hung windows. Operation at 230V 50Hz or, as an alternative, at 24V DC. Maximum applicable load 300N. Fast hooking and unhooking system of the chain to the window. Adjustment of the stroke at 200 or 380mm by an external knob. Electronic device with acoustic warning to signal erroneous installation to the user. Upon request, a preset "S" version for the synchronous operation of more actuators on the same window is available. CE marked device.









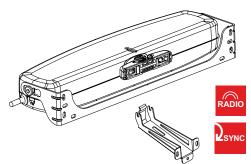
Easy fixing system, fit for windows of any type and size.



Double link chain with very high resistance on top loads.

TECHNICAL CHARACTERISTICS	C30 230V		C30 24V
Power supply voltage	230V ~ 50Hz		24V DC
Maximum applicable load in thrust		300 N	
Maximum applicable load in traction		300 N	
Strokes		200 and 380 mm	
Absorbed current	0,26 A		1,3 A
Idle translation speed	27 mm\s		17 mm\s
Duration of the idle stroke	14 s		22 s
Double insulated	YES		-
Service Type		S2 of 4 min	
Operating temperature		-5°C +50°C	
Protection Class		IP 30	
Adjustment of the window frame connection		15 mm	
Adjustment of pins for the swivel brackets		15 mm	
Parallel connection option		YES	
Synchronous operation of more actuators on the same window		with S version	
Chain position control		YES	
Stroke end		encoder	
Electronic device with acoustic warning to signal erroneous installation (Buzzer)		YES	
Dimensions		337,2x80x49 mm	
Weight**		1,1 kg	

^{**} The weight indicated may vary according to the chosen accessories



C30 standard 1 push point

3A49901	C30 chain actuator 230V - black
3A49903	C30 chain actuator 230V - grey
3A49902	C30 chain actuator 230V - white
3A49951	C30 chain actuator 24V - black
3A49953	C30 chain actuator 24V - grey
3A49952	C30 chain actuator 24V - white

C30 230V with on-board radio receiver and TR4 remote control available upon request.

C30 synchronised for more push points on the same window frame (Frame width > about 1,80m)

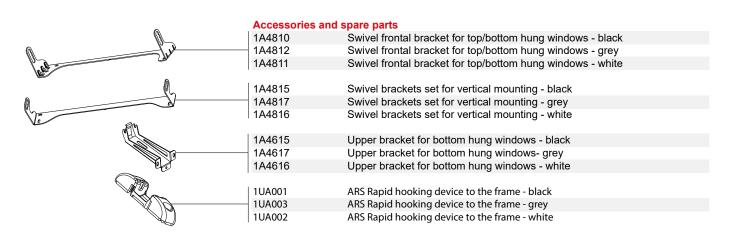
3A42#000005537	C30S Chain actuator 230V black
3A42#000005562	C30S Chain actuator 230V grey
3A42#000005561	C30S Chain actuator 230V white
3A42#000005563	C30S Chain actuator 24V black
3A42#000005564	C30S Chain actuator 24V grey

Description of the standard pattern for 1 push point

3A49901 C30 chain actuator 230V (spare parts included)
Swivel frontal bracket for top/bottom hung windows

Upper bracket for bottom hung windows ARS Rapid hooking device to the frame

Description of the standard pattern for 2 push points





Top-hung windows



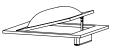
Bottom-hung windows



Bottom-hung windows



Skylights, roof windows



Cupolas